Lecture 21: Synchronization

CS 105

Fall 2023

Review: Problems with Locks

- Problem 1: Correct Synchronization with Locks is Hard
- Problem 2: Locks are Slow
 - threads that fail to acquire a lock on the first attempt must "spin", which wastes CPU cycles
 - replace no-op with yield()
 - threads get scheduled and de-scheduled while the lock is still locked
 - need a better synchronization primitive

Blocking Lock (aka mutex)

Initial state of lock is 0 ("available")

```
    acquire(&lock)
```

- block (suspend thread) until value n > 0
- when n > 0, decrement n by one

- release(&lock)
 - increment value n by 1
 - resume a thread waiting on s (if any)

release(&lock){
 lock->s == 0
}

Review: Example with Locks

```
int main(int argc, char **argv){
   long niters;
   pthread t tid1, tid2;
```

```
niters = atoi(argv[1]);
pthread_create(&tid1, NULL,
        thread, &niters);
pthread_create(&tid2, NULL,
        thread, &niters);
pthread_join(tid1, NULL);
pthread_join(tid2, NULL);
```

}

```
/* Check result */
if (cnt != (2 * niters))
    printf("BOOM! cnt=%ld\n", cnt);
else
    printf("OK cnt=%ld\n", cnt);
exit(0);
```

```
/* Thread routine */
void* thread(void* vargp){
   long i;
   long niters = *((long*)vargp);
   for (i = 0; i < niters; i++){
      acquire(&lock);
      cnt++;
      release(&lock);
   }
   return NULL;
}</pre>
```

Example: Bounded Buffers



finite capacity (e.g. 20 loaves) implemented as a queue



Threads A: produce loaves of bread and put them in the queue



Threads B: consume loaves by taking them off the queue

Example: Bounded Buffers



finite capacity (e.g. 20 loaves) implemented as a queue


Separation of concerns:

1. How do you implement a bounded buffer?

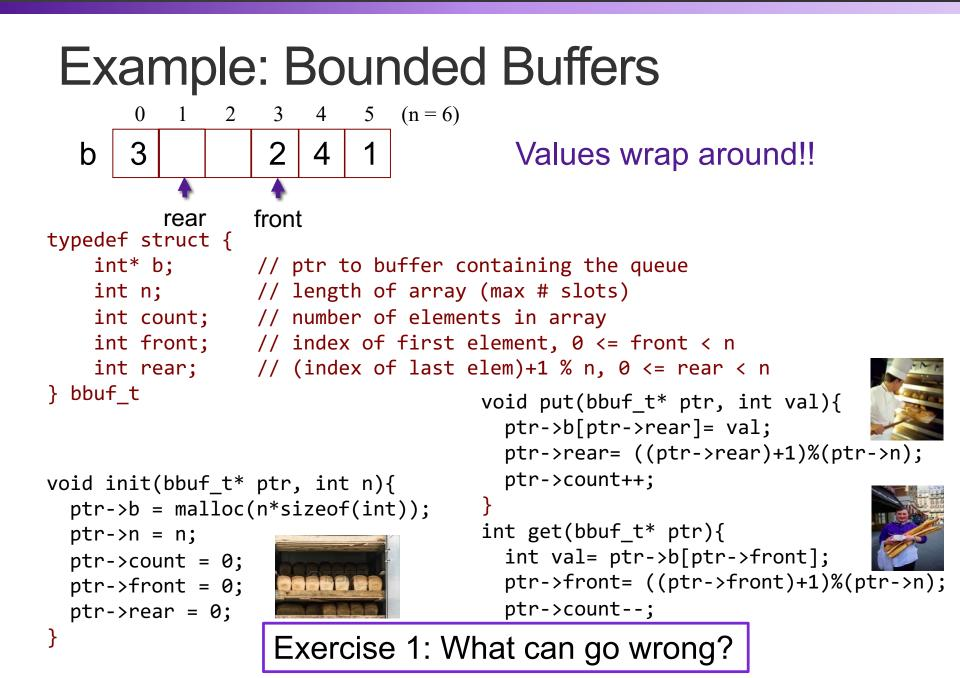
2. How do you synchronize concurrent access to a bounded buffer?

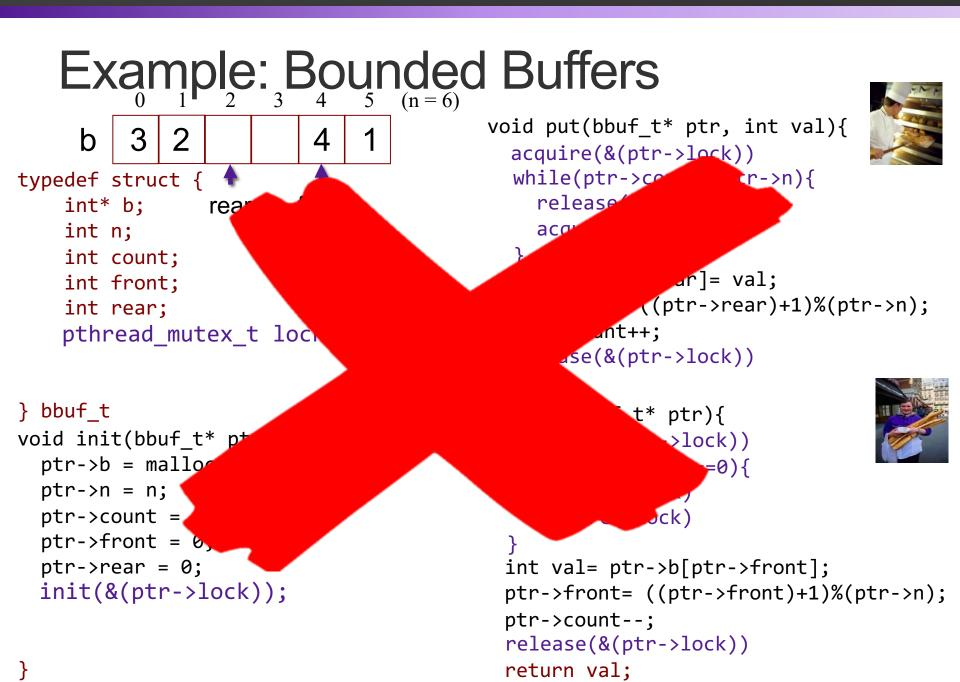


Threads A: produce loaves of bread and put them in the queue



Threads B: consume loaves by taking them off the queue





Condition Variables

- A condition variable cv is a stateless synchronization primitive that is used in combination with locks (mutexes)
 - condition variables allow threads to efficiently wait for a change to the shared state protected by the lock
 - a condition variable is comprised of a waitlist
- Interface:
 - wait(CV* cv, Lock* lock): Atomically releases the lock, suspends execution of the calling thread, and places that thread on cv's waitlist; after the thread is awoken, it re-acquires the lock before wait returns
 - signal(CV* cv): takes one thread off of cv's waitlist and marks it as eligible to run. (No-op if waitlist is empty.)

Example: Bounded Buffers

```
void put(bbuf_t* ptr, int val){
          3
     b
              2
                          4
                               1
                                            acquire(&(ptr->lock))
                                            while(ptr->count == ptr->n)
typedef struct {
                                              wait(&(ptr->bread bought))
    int* b;
                         front
                 rear
                                            ptr->b[ptr->rear]= val;
    int n;
                                            ptr->rear= ((ptr->rear)+1)%(ptr->n);
    int count;
                                            ptr->count++;
    int front;
                                            signal(&(ptr->bread added))
    int rear;
                                          } release(&(ptr->lock))
    pthread mutex t lock;
    CV bread bought;
    CV bread added;
} bbuf t
                                         int get(bbuf_t* ptr){
void init(bbuf_t* ptr, int n){
                                            acquire(&(ptr->lock))
                                            while(ptr->count == 0)
  ptr->b = malloc(n*sizeof(int));
                                              wait(&(ptr->bread_added))
  ptr->n = n;
  ptr \rightarrow count = 0;
                                           int val= ptr->b[ptr->front];
  ptr->front = 0;
                                           ptr->front= ((ptr->front)+1)%(ptr->n);
```

ptr->count--;

return val;

signal(&(ptr->bread bought))

release(&(ptr->lock))



ptr->rear = 0;

init(&(ptr->lock));

init(&(ptr->bread bought));

init(&(ptr->bread_added));

Using Condition Variables

- 1. Declare a lock. Each shared value needs a lock to enforce mutually exclusive access to the shared value.
- 2. Add code to acquire and release the lock. All code access the shared value must hold the objects lock.
- 3. Identify and declare condition variables. A good rule of thumb is to add a condition variable for each situation in a function must wait for.
- Add loops are your waits. Threads might not be scheduled immediately after they are eligible to run. Even if a condition was true when signal/broadcast was called, it might not be true when a thread resumes execution.

Exercise: Synchronization Barrier

 With data parallel programming, a computation proceeds in parallel, with each thread operating on a different section of the data. Once all threads have completed, they can safely use each others results.

What can go wrong?

```
int done_count = 0;
Lock lock;
CV all done;
```

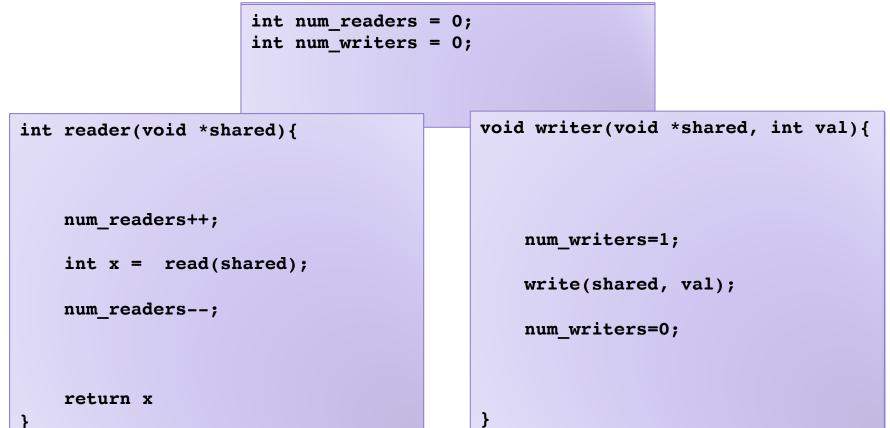
```
/* Thread routine */
void *thread(void *args)
{
    parallel computation(args)
    done count++;
    use results();
```

Condition Variables

- A condition variable cv is a stateless synchronization primitive that is used in combination with locks (mutexes)
 - condition variables allow threads to efficiently wait for a change to the shared state protected by the lock
 - a condition variable is comprised of a waitlist
- Interface:
 - wait(CV * cv, Lock * lock): Atomically releases the lock, suspends execution of the calling thread, and places that thread on cv's waitlist; after the thread is awoken, it re-acquires the lock before wait returns
 - signal(CV * cv): takes one thread off of cv's waitlist and marks it as eligible to run. (No-op if waitlist is empty.)
 - broadcast(CV * cv): takes all threads off cv's waitlist and marks them as eligible to run. (No-op if waitlist is empty.)

Exercise: Readers/Writers

- Consider a collection of concurrent threads that have access to a shared object
- Some threads are readers, some threads are writers
 - a unlimited number of readers can access the object at same time
 - a writer must have exclusive access to the object



Programming with CVs

С

Initialization:

pthread_mutex_t lock =

PTHREAD_MUTEX_INITIALIZER;
pthread_cond_t cv =

PTHREAD_COND_INITIALIZER;

Lock acquire/release:

pthread_mutex_lock(&lock);
pthread_mutex_unlock(&lock);

CV operations:

pthread_cond_wait(&cv, &lock);
pthread_cond_signal(&cv);
pthread_cond_broadcast(&cv);

Python

Initialization:

lock = Lock()
cv = Condition(lock)

• Lock acquire/release: lock.acquire() lock.release()

• V

```
cv.wait()
cv.notify()
cv.notify_all()
```